CCESSIBI-LITY IN PUBLIC & COMMERCIAL BUILDINSS

Aritco PublicLift Access


Datasheet 2021

Aritco PublicLift Access is designed to make public and commercial buildings accessible for everyone. The lift expresses Scandinavian design and features a backlit panel and lit handlebar.

Advantages offered by Aritco PublicLift Access:

- Design, sizes and options tailored for public environments
- 'A' rated energy consumption according to VDI4707
- 95% recyclable materials
- Patented screw and nut technology (no oil that can leak)
- The lowest maintenance and operating costs on the market
- Equipped with our SmartSafety system with safety features for public environments

For more information please visit aritco.com










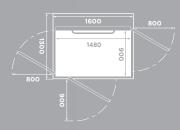


Aritco Lift AB Elektronikhöjden 14, Box 516 175 26 Järfälla, Sweden T: +46 (0) 8 120 401 00 E: info@aritco.com www.aritco.com



Size: 900 x 1280 mm Rated load: 410 kg / 5 pers. Wheelchair: Lone user or type A*





1280

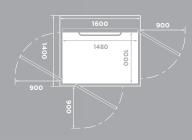
GLASS 2 different glass types to choose

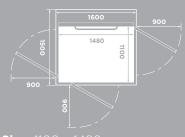
Size: 900 x 1480 mm Rated load: 410, 500 kg / 5, 6 pers. Wheelchair: A or B with attendent*

Size: 1000 x 1280 mm Rated load: 410 kg / 5 pers. Wheelchair: Lone user or type A*









FLOOR

Size: 1000 x 1480 mm Rated load: 410, 500 kg / 5, 6 pers. Wheelchair: A or B with attendent*

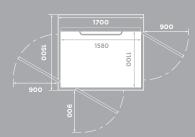
Size: 1100 x 1480 mm Rated load: 410, 500 kg / 5, 6 pers. Wheelchair: A or B with attendent, adjacent entry*















Size: 1000 x 1980 mm Rated load: 500 kg / 6 pers. Wheelchair: A or B with attendent*

Size: 1100 x 1580 mm Rated load: 500 kg / 6 pers. Wheelchair: A or B with attendent,

TOP HEIGHT

nımum mm



INSTALLATION

Recessed installation

Installed directly on the floor with 50 mm ramp Power supply:

TYPE OF LIFT





Max **0,15 m/s**



DRIVE SYSTEM

CONTROL FROM CARRIER CONTROL PANEL



One touch operation (press one time)



WARRANTY



TECHNICAL COMPLIANCE

TRAVEL HEIGHT

3000 llimeter